#### DATA SHEET

# G1: CHANGING MARKET DYNAMICS

Overcoming the Limitations of Traditional Fixed Wireless Access (FWA)





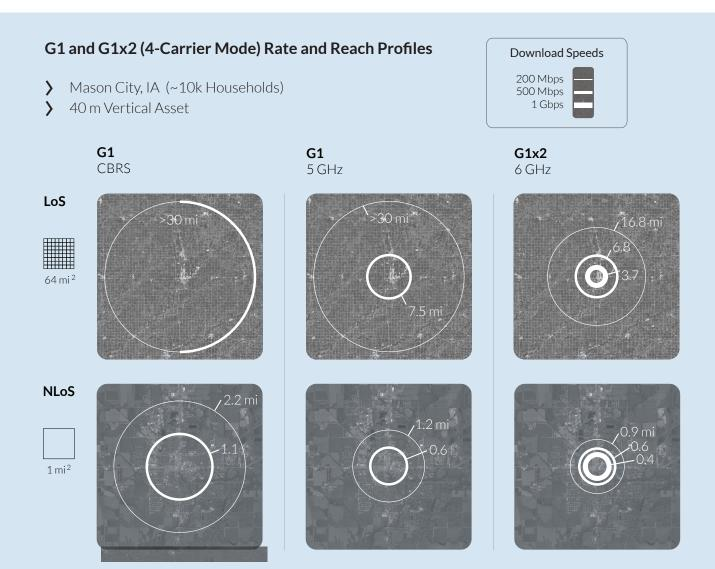
Large portions of both developed and especially developing economies remain underserved in an ongoing digital divide that makes real broadband ever more urgent, as evolving modes of work, education, commerce, health care, and entertainment increase dependence on great connectivity. Copper-based fixed access networks are increasingly exhausted. Wireless alternatives continue to fail in the face of the significant technical challenges in carrier-class fixed access, including pervasive obstructions, spectrum scarcity, interference, changing conditions, and unworkable deployment models.

Tarana innovation has solved all these problems. Our Gigabit 1 platform (G1) is powered by the results of more than 10 years of focused R&D, and crafted from its custom silicon up to its cloud-based service automation with a completely fresh approach to fixed wireless. Extensively validated by tier-1 operators and well proven in carrier scale networks, our fundamental advances in multi-radio performance completely transform the economics of delivering gigabit-class access. The G1 platform features the base node (BN), remote node (RN), and Tarana Cloud Suite (TCS) for management.

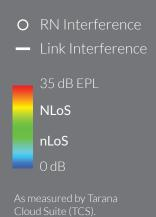
- > Up to 1.6 Gbps Aggregate Capacity per Link\*
- > Up to 3.2 Gbps Capacity per Sector<sup>\*</sup>
- > Up to 12.8 Gbps Capacity per Cell (4 BNs)\*
- > Up to 250 Clients per Sector
- > Up to 1000 Clients per Cell (4 BNs)
- > 5 or 6 GHz (unlicensed) or 3 GHz (CBRS)
- > Works in NLoS and nLoS
- > Cancels Interference
- > Fiber-Class Reliability
- > Fast to Deploy
- > More Affordable than Fiber

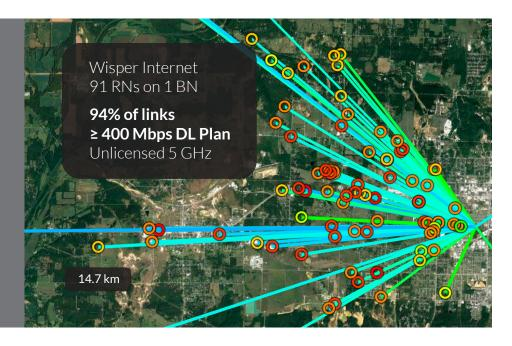
\*In x2 (4-carrier) mode (available in future software release for the 6 GHz product model)





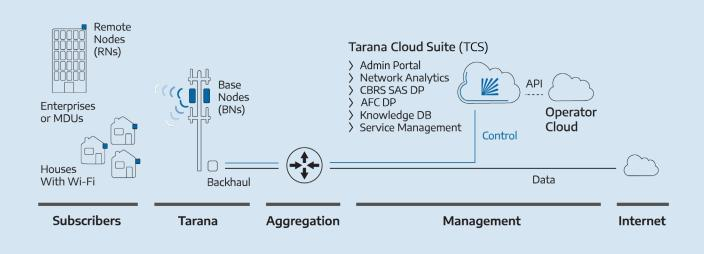
#### Degree of Link Obstruction





## Network Architecture

Simple, Ethernet-based network architecture, supported by the Tarana Cloud Suite (TCS), enables multiple subscriber access models for highly cost-efficient residential and enterprise service.



## Tarana Cloud Suite (TCS)

TCS powers efficient network planning, zero-touch provisioning, SDN management, and support automation.



Subscriber Service Activation	> > >	API support for zero-touch deployment configuration Infrastructure authentication QoS management
Management and Maintenance	> > > >	24 x 7 x 365 KPI monitoring and management, including historic data Fault logging, correction, and reporting Firmware & configuration management automation End-user login and management with role-based access
Radio and Network Planning Integration (U.S. only, requires HH data)	> > > >	Spectrum management — CBRS, SAS, and AFC domain proxy Coverage footprint prediction (heatmap in Google Earth) Capacity usage for each sector Cell densification analysis <sup>*</sup>
Fault Management and Network Analytics	> > >	Alarms and historic events with e-mail alerts and webhook notifications User-defined threshold-based alerts <sup>*</sup> Alarm correlation, capacity expansion, anomaly detection <sup>*</sup>
REST API for Carrier System Integration	> > >	Device inventory, and network topology Subscriber provisioning and billing integration Geo-mapping information

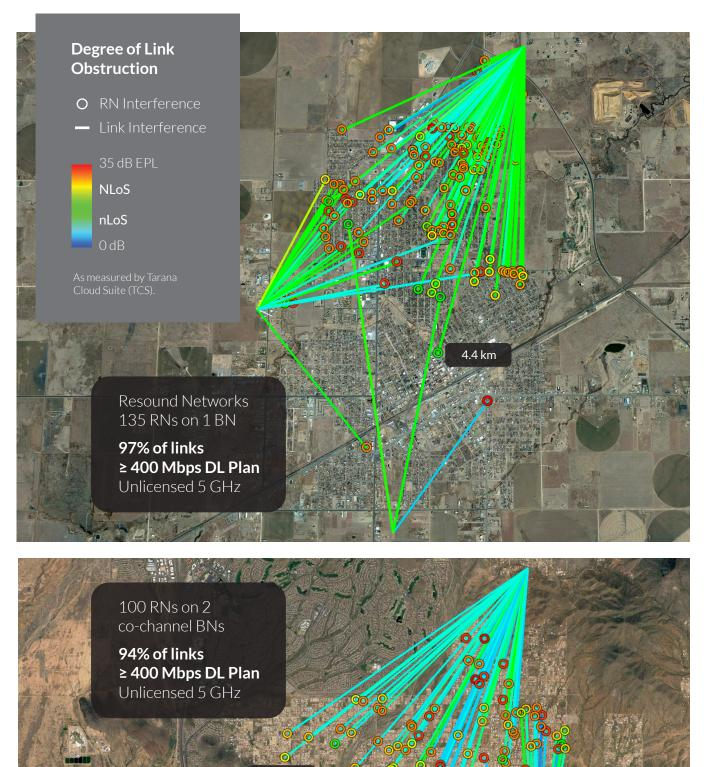
## Enter Next-Generation FWA

Short for next-generation fixed wireless access, ngFWA is an entirely new technology that addresses the drawbacks of traditional fixed wireless access (FWA). Existing FWA approaches are based on technologies that fulfill their original purpose well (4G/5G for mobility and Wi-Fi for indoor networks), but are not as successful at scalable fixed access in mainstream markets. ngFWA delivers fiber-class speeds, high capacity, NLoS/nLoS capabilities, interference cancellation, quick time to market, cost efficiency, and more. To offer fast, affordable access more broadly, the industry needs this new generation of FWA to augment last-mile fiber by meeting a clear set of new requirements.

## ngFWA Defined

- Fiber-class (100 Mbps to 1.6 Gbps) per-household speeds and low latency at long range, with support for symmetric (100 Mbps down / 100 Mbps upstream) service where desired
- > High capacity per neighborhood for economically scalable deployment
- > Solid connections despite obstacles in the way (like other houses, trees, and vehicles moving on the streets) and interference from other wireless networks
- > Consistent service quality throughout the neighborhood, to support clean subscription plan marketing, sales, and fulfillment
- > High-quality service delivery in unlicensed spectrum to avoid the high cost of licensed spectrum
- **>** Simple installation at the home, and ideally customer self-installation





6.3 km

## Specifications

#### General

G1 radio network platform		Base node (BN)		
		Remote node (RN)		
Tanalagy		Tarana Cloud Suite (TCS)		
Topology		Scheduled, concentrated multi-point		
Downlink/uplink ratios		Network profile 1 (up to 15 km range) $\rightarrow$ 4.5:1		
(configurable network-wide)		Network profile 2 (up to 30 km range) $\rightarrow$ 4:1		
		Network profile 5 (up to 15 km range) → 2.67:1 Network profile 6 (up to 15 km range) → 1.75:1		
SLA profiles				
Modulation		Configurable per RN QPSK 1/2 to 256QAM 7.35/8 UL/DL		
Spectral efficiency		30 bps/Hz per BN, up to 90 bps/Hz per band, configuration dependent		
Range (full rate, frequency dependent)	NLoS	Up to 3 km (varies depending on vertical asset height, frequency band, morphology, and target cell-edge data rate)		
	LoS	Up to 30 km (varies depending on vertical asset height, frequency band, morphology, and target cell-edge data rate)		
Recommended frequency reuse factor		Universal frequency reuse (k=1), enabled by advanced self-interference cancellation		
Beamforming		Auto-convergent, retro directive		
Interference management		Self-interference cancellation, Advanced Burst Interference Cancellation (ABIC)		
VLANs		Per BN or RN for user data, and management VLAN, Subscriber VLAN pass through		
QoS		DSCP, VLAN 802.1p		
Latency (one-way average)		<5 ms		
Max Ethernet MTU		2048 bytes		
Compliance		RSS-247, FCC 15E, FCC Part 96, WINNF-TS-0122		
Standards and safety		IEC 62368-1, IEC 60529, IEC 60950-1, IEC 60950-22		
Data plane security	RF Link Encryption	AES-128		
Tarana Cloud Suite (TCS)	Scalable microservices based multi-tenant network management			
	Zero-touch provisioning and control of radios with streaming telemetry			
	Firmware and configuration management			
	24x7x365 KPI monitoring and management			
	Fault management and historical events			
	Network analytics			
	SAS and AFC domain proxy			
	Northbound Rest-API for customer and operator portal (B/OSS)			
Operating temperature range		-40°C to 55°C (-40°F to 131°F)		

### Base Nodes (BNs)

		BN 3 GHz CBRS	BN 5 GHz	BN 6 GHz	
Frequency support		3.550-3.700 GHz (US CBRS, Cat B)	5.150-5.250 GHz (UNII-1 FCC/ISED)	5.725-5.850 GHz (UNII-3 FCC/ISED)	
			5.725-5.850 GHz (UNII-3 FCC/ISED)	5.850-5.895 GHz (UNII-4 FCC)**	
			5.850-5.895 GHz (UNII-4 FCC)**	5.925-6.425 GHz (UNII-5 FCC)	
				6.525-6.865 GHz (UNII-7 FCC)	
Throughput	Per link	800 Mbps	800 Mbps	800 Mbps / 1.6 Gbps*	
(aggregate PHY maximum)	Per BN	2.4 Gbps	2.4 Gbps	2.4 Gbps / 3.2 Gbps*	
	Per cell (4 BNs)	9.6 Gbps	9.6 Gbps	9.6 Gbps / 12.8 Gbps*	
Maximum number	Per BN	250	250	250	
of RNs	Per cell (4 BNs)	1000	1000	1000	
Channel bandwidth		80 MHz (2 x 40 MHz)	80 MHz (2 x 40 MHz)	80 MHz (2 x 40 MHz) / 160 MHz (4 x 40 MHz)*	
MU-MIMO streams (maximum)	Per BN	6	6	6/4*	
	Per cell (4 BNs)	24	24	24/16*	
Antenna		Fully integrated			
Model numbers		G1-BN3ASI001	G1-BN5ASI002	G1-BN6ASI002	
Weight		42 lbs	42 lbs	42 lbs	
Dimensions ( $H \times W \times D$ )		16.6 x 21.2 x 5.1 inches	16.6 x 21.2 x 4.7 inches	16.6 x 21.2 x 4.7 inches	
Power consumption (t	Power consumption (typical at 55°C)		275 W	275 W	
Power input		-48V DC typical (-44 to -58V DC operating range)			
Mounting		Saddle clamp, band clamps for pole mount (2.375–5 inches OD); mount weighs 12 lbs			
Form factor		Outdoor micro enclosure with fully-integrated antenna, RF, and baseband; 360° coverage with 4 BNs			
Interfaces		Dual 10 Gbps SFP+ and single 1 Gbps data interfaces, additional 1 Gbps management Ethernet interface, -48V DC power			
Environmental rating		IP67			

Environmental rating

IP67

#### Remote Nodes (RNs)

	RN 3 GHz CBRS	RN 5 GHz	RN 6 GHz	
Frequency support	3.550–3.700 GHz (US CBRS, Cat B)	5.150–5.250 GHz (UNII-1 FCC/ISED)	5.725-5.850 GHz (UNII-3 FCC/ISED)	
		5.725-5.850 GHz (UNII-3 FCC/ISED)	5.850–5.895 GHz (UNII-4 FCC)**	
		5.850-5.895 GHz (UNII-4 FCC)**	5.925-6.425 GHz (UNII-5 FCC)	
			6.525-6.865 GHz (UNII-7 FCC)	
Throughput (aggregate)	800 Mbps	800 Mbps	1.6 Gbps*	
Channel bandwidth	80 MHz (2 x 40 MHz)	80 MHz (2 x 40 MHz)	80 MHz (2 x 40 MHz) / 160 MHz (4 x 40 MHz)*	
MIMO streams	1x1, 2x2	1x1, 2x2	1x1, 2x2, 4x4*	
Model numbers	G1-RN3AHB012	G1-RN5AHB012	G1-RN6AHB012	
		G1-RN5ASI012		
Weight	7 lbs	4.9 lbs (G1-RN5AHB012)	5 lbs	
		6.5 lbs (G1-RN5ASI012)		
Dimensions ( $H \times W \times D$ )	11 x 12.5 x 3.3 inches	11.5 x 11.2 x 2.9 inches (G1-RN5AHB012)	10.3 x 11.3 x 2.1 inches	
		11 x 12.5 x 3 inches (G1-RN5ASI012)		
Power consumption (typical at 55°C)	49 W	40 W	40 W	
Power input	48V 802.3bt PoE, type 3, part #44-0027-001 (For G1-RN5ASI012, use 48V poE part #44-0017-001)			
Mounting	Band clamp for pole mount (1.5–2.5 inches OD); mount weights 1.2 lbs			
Form factor	Outdoor, single enclosure with fully-integrated antenna, RF, and baseband			
Antenna	Fully integrated			
Interfaces	1 Gbps Ethernet interface with PoE support, RJ45 pinout T568B			
Environmental rating	IP66			

\*In x2 (4-carrier) mode (available in future software release for the 6 GHz product model)

\*\*Operators need to have an STA from the FCC to operate in UNII-4 (5.850–5.895 GHz)

Tarana's mission is to accelerate the deployment of fast, affordable internet access around the world. Through a decade of R&D and more than \$400M of investment, the Tarana team has created a unique next-generation fixed wireless access (ngFWA) technology instantiated in its first commercial platform, Gigabit 1 (G1). It delivers a game-changing advance in broadband economics in both mainstream and underserved markets, using either licensed or unlicensed spectrum. G1 has been embraced by more than 200 operators in 21 countries and 45 states. Tarana is headquartered in Milpitas, California, with additional research and development in Pune, India.



© Tarana Wireless, Inc. All rights reserved. 240412 @taranawireless taranawireless.com